Glebe

Stop guide

Next services information

Visit transportnsw.info or scan this QR code for next services information



Transport connections

L1 Dulwich Hill Line service frequency: Monday to Friday: 5am to 6am - 15 minutes 6am to 7am - 10 minutes 7am to 10am - 6 minutes 10am to 3pm - 10 minutes 3pm to 7pm - 6 minutes 7pm to 9pm - 15 minutes (10 minutes on Friday) 9pm to 1am - 15 minutes

Saturday, Sunday and Public Holidays: 5am to 9am - 15 minutes 9am to 7pm - 10 minutes 7pm to 9pm - 10 minutes (Saturday) 7pm to 9pm - 15 minutes (Sunday, Public Holidays) 9pm to 1am - 15 minutes

Bus services depart from: Bus stop 203723 towards Martin Place and Coogee

> Bus stop 203734 towards Leichhardt Marketplace, Glebe Point and Balmain Gladstone Park

For more details and of services from other bus stops nearby visit transportnsw.info

Customer assistance

Emergency Help Points link Emergency HELP directly to staff who can assist you. Penalties may apply for misuse of Emergency Help Points.

D. This stop is equipped with hearing loops below the shelter canopy. Use a T-Switch hearing aid to more easily hear customer announcements.

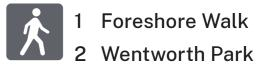
To report lost items visit transportnsw.info or call 02 8584 5288. Monday to Friday 09:00 to 17:00 (excluding public holidays). For hearing or speech impairments, please contact the National Relay Service on 133 677 or visit relayservice.gov.au

?

Tickets

For light rail services, you can use an Opal card, a contactless credit or debit card or a linked platform. VISA

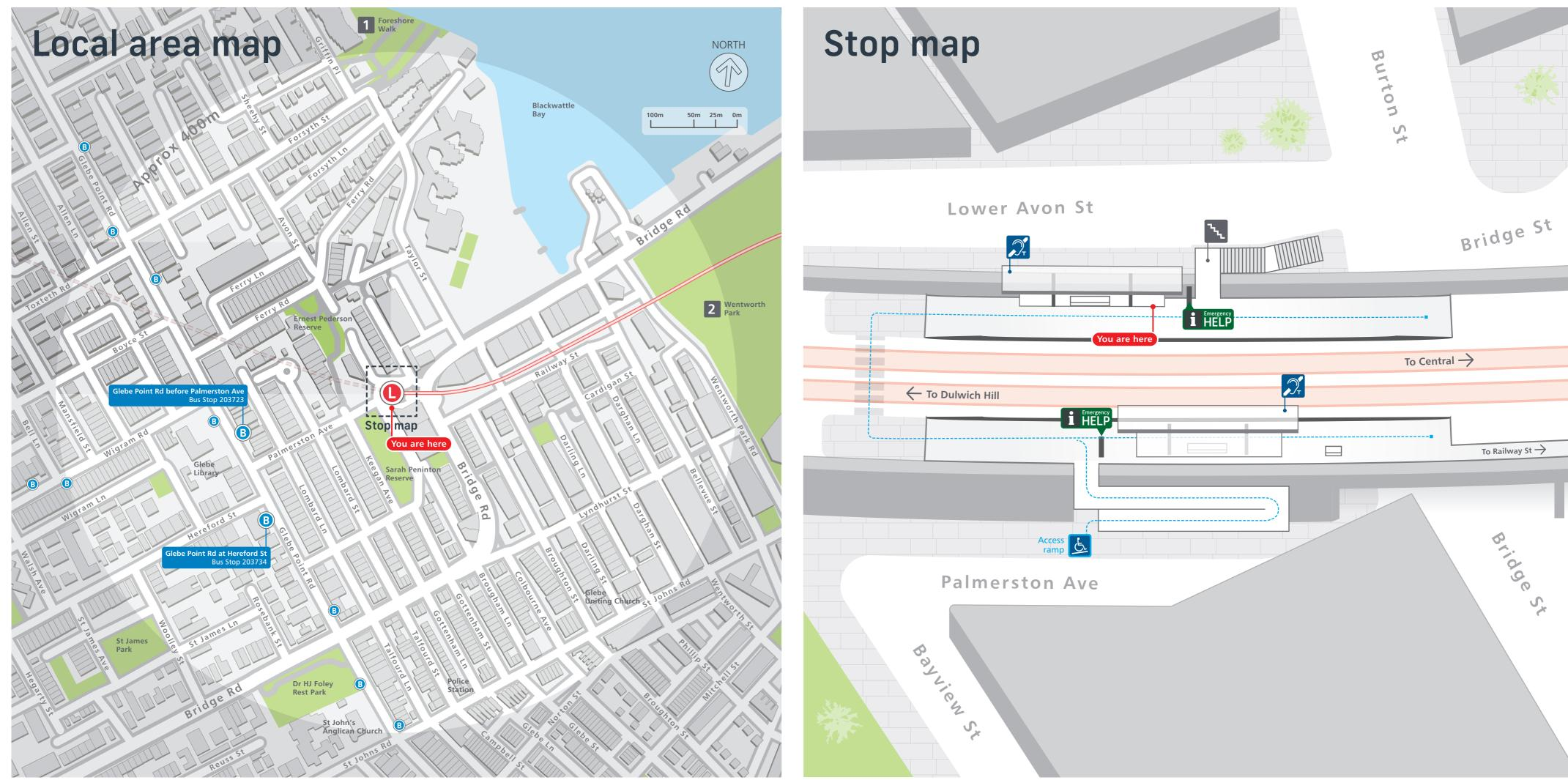
Destinations




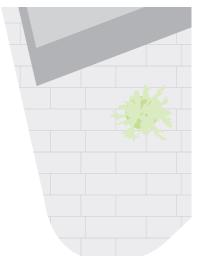
device to pay for travel by tapping on and tapping off at the Opal readers on each Plan ahead and top up or purchase your Opal card online or from an Opal retailer. Visit information.

transportnsw.info for more

Tap on and tap off, every time. Remember to both tap on and tap off to avoid a fine of up to \$550.00.

















Visit transportnsw.info